

The Future of Fume Extraction



# FEATURES

- · Clear & informative graphic display
- Highest grade HEPA and carbon technology
- Automatic electronic flow control maintains a constant extraction rate even as the filter blocks
- Gas and particle sensors to warn the operator
- Adjustable airflow

# **SPECIFICATIONS**

Voltage	120v	230v
Volume Part Number	080503D	080502D
Vacuum Part Number	080507D	080505D
Wattage	2.4kW	2.4kW
Frequency	50Hz / 60Hz	50Hz / 60Hz
Cabinet Height	1155mm	1155mm
Cabinet Width	571mm	571mm
Cabinet Depth	675mm	675mm
Cabinet Weight	83kg	83kg
Sound Level	60dBa	60dBa
Airflow	800m3/h	800m3/h

# INCLUDED AS STANDARD...

# **FILTERS**



Main Filter Code 113652

**Description** HEPA/Chemical



Pre-filter Code 111098

**Description** F6 Labyrinth

Connection kits are available see overleaf for options

## **OPTIONS**

### **Main Filter**

 Code:
 Description:

 113660
 HEPA/Twin Chemical

 113658
 HEPA/Chemical (Cleanroom)

 113667
 Solvent Lock

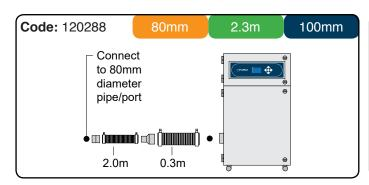
 113651
 Chemical

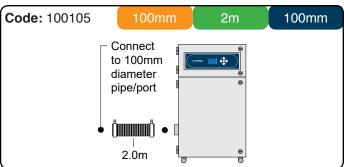
 113650
 HEPA

#### **Pre-filter**

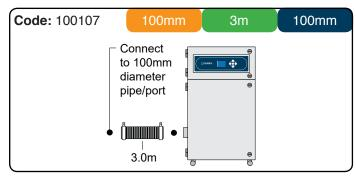
**Code:** Description: 111004 F8/F9

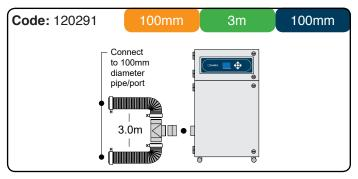
### **Connection Kits**

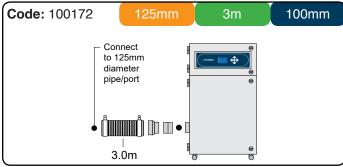


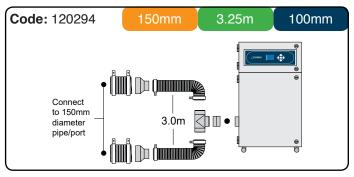


Purex Inlet









If you do not see a connection kit that fits your machine or pipework, please contact Purex or your representative

## Interfacing



Interfacing can remotely start the Purex machine when the connected machine starts.

Interfacing can also warn the connected machine when the Purex machine is in alarm.

Take a look through our Interfacing Guide to see our extensive range of options



Purex Inc 2246 Palmer Drive, Suite 108 Schaumberg Illinois 60173 USA